Federal Disaster Spending

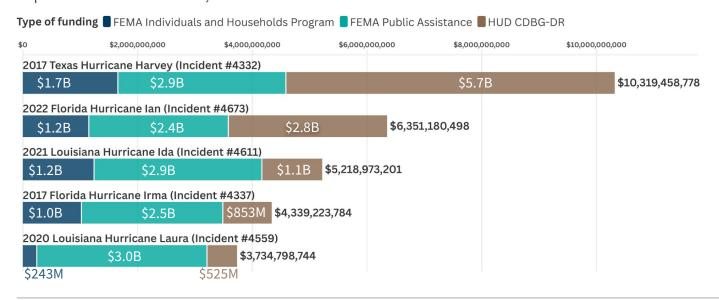
Most Impacted Congressional Districts

Most impacted Congressional districts

District	Representative	Households who've applied for FEMA since 2021	District	Representative	Households who've applied for FEMA since 2021
FL-14	Kathy Castor	289,000	TX-18	(Sylvester Turner)	171,000
LA-01	Steve Scalise	284,000	TX-02	Dan Crenshaw	169,000
LA-02	Troy Carter	280,000	NC-11	Chuck Edwards	169,000
FL-17	Greg Steube	255,000	TX-29	Sylvia Garcia	167,000
FL-16	Vern Buchanan	242,000	TX-08	Morgan Luttrell	158,000
FL-13	Anna Paulina Luna	233,000	FL-18	Scott Franklin	155,000
FL-19	Byron Donalds	210,000	SC-04	William Timmons	152,000
LA-06	Cleo Fields	207,000	SC-03	Sheri Biggs	144,000
GA-12	Rick Allen	202,000	TX-38	Wesley Hunt	137,000
TX-09	Al Green	199,000	TX-36	Brian Babin	124,000
FL-15	Laurel Lee	183,000	TX-07	Lizzie Fletcher	121,000

Funding for Major Storms

Top 5 Events in U.S. States, 2015-2024



Federal Disaster Spending

in Illinois

\$4,047

Average FEMA grant to households in Illinois after a disaster

5

Number of disasters in the last 10 years

20,000

Average number of households in Illinois who apply for help from FEMA every year

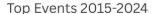
Most impacted Congressional districts

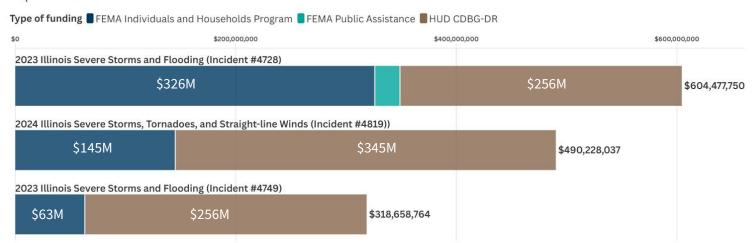
District	Representative	Households who've applied for FEMA since 2021	FEMA funding to households in the district since 2021
IL-02	Robin Kelly	74,000	\$201,000,000
IL-01	Jonathan Jackson	35,000	\$76,000,000
IL-07	Danny Davis	22,000	\$69,000,000
IL-04	Chuy Garcia	21,000	\$77,000,000
IL-13	Nikki Budzinski	15,000	\$50,000,000
IL-03	Delia Ramirez	13,000	\$54,000,000

\$154M

Every year for the last 10 years, the federal government sends an average of \$154M to Illinois for disaster recovery. 64% of this funding went to state and local jurisdictions.

Funding for Major Storms 2015-25





Note: Data includes federally declared disasters for which FEMA activated either IHP or PA funding. Chart includes largest disasters according to number of applicants to FEMA from January 2015-March 2025. Funding totals are for FEMA IHP, FEMA PA, and HUD CDBG-DR. Additional disaster funding from other agencies may increase total recovery funding available to the state. Congressional districts were redrawn based on the 2020 census; data on Congressional districts is limited to 2021 to present.